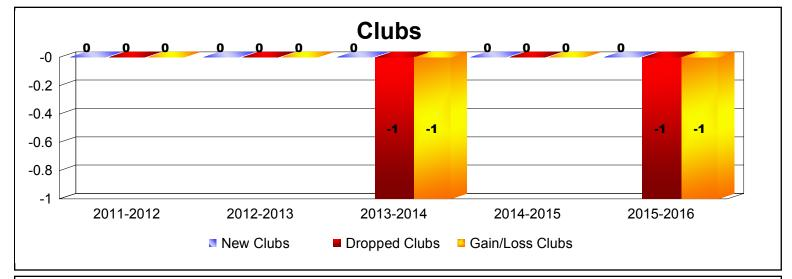
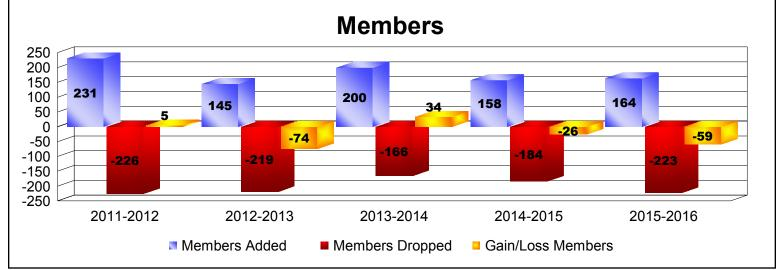
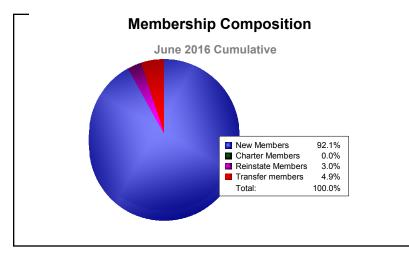
District 33 K

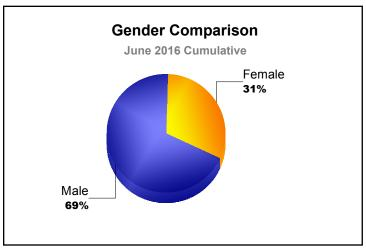
As of June 2016 Cumulative

Year	New Clubs	Dropped Clubs	Gain/ Loss Clubs	New Members	Charter Members	Reinstate Members	Transfer Members	Total Member Added	Total Members Dropped	Gain/ Loss Members
2011-2012	0	0	0	184	0	40	7	231	-226	5
2012-2013	0	0	0	117	0	26	2	145	-219	-74
2013-2014	0	-1	-1	182	1	13	4	200	-166	34
2014-2015	0	0	0	151	0	4	3	158	-184	-26
2015-2016	0	-1	-1	151	0	5	8	164	-223	-59
Average	0	0	0	157	0	18	5	180	-204	-24









MBR0065 Page 1 of 1 9/15/2016 10:41:47AM